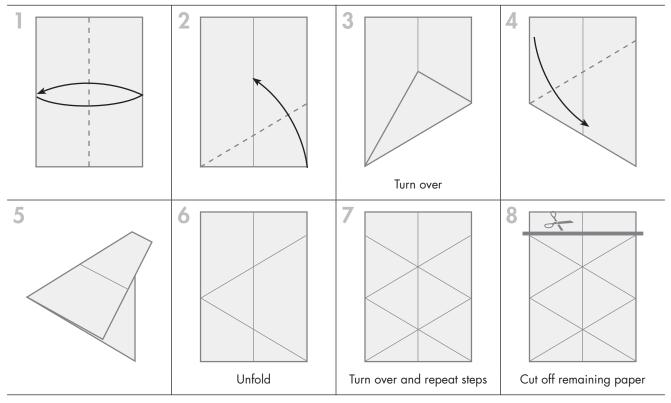
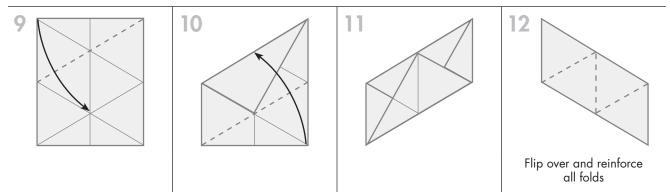


more on mathigon.org/origami/

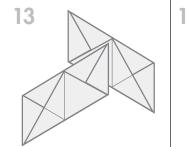




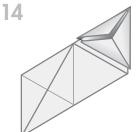
Fold one of the sheet according to the following steps. The second unit has to be folded as mirror image.



Now we interlink both unit. The two central triangles in each unit will form the four outer faces of the Tetrahedron.



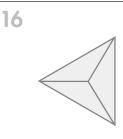
Place unit on top of each other.



Fold the bottom unit into a tetrahedron.



Wrap the second unit around the first one



Insert the final flap into the last gap.